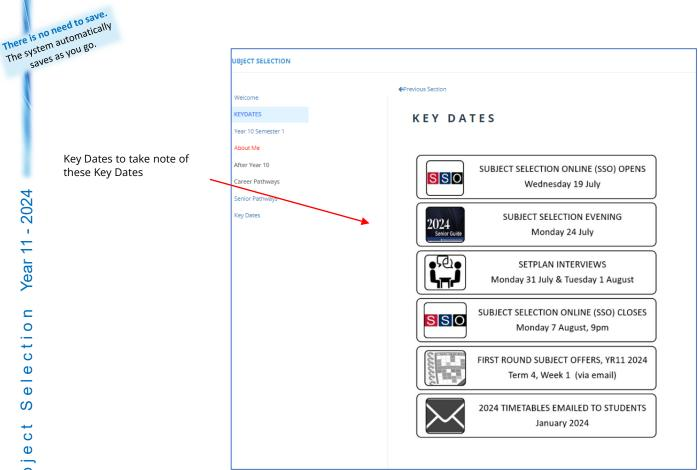


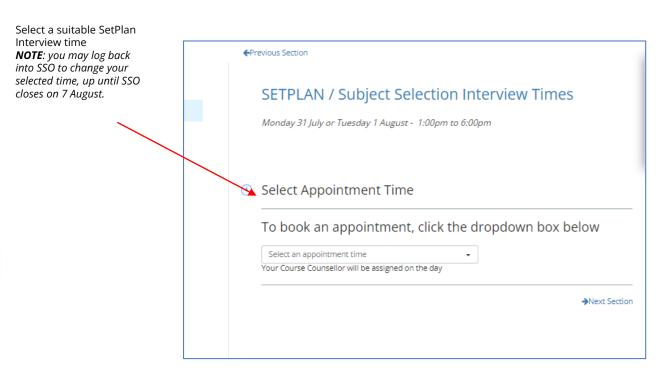
NOTE: You must complete each section, before the program will let you move onto the next.



S

There is no need to save. The system automatically saves as you go.







S

S

There is no The syster save	need to save. m automatically s as you go. Your Semester 1 results will be displayed here.	SUBJECT SELECTION Welcome Appointments Year 10 Semester 1 About Me		
Year 11 - 2024		After Year 10 Career Pathways Senior Pathways Key Dates	1 Image: Design and Technologies (Food Specialisations) 2 Image: Design and Technologies (Materials and Technologies) 3 Image: Design and Technologies (Materials and Technologies) 4 Image: Design and Technologies (Materials and Technologies) 5 Image: History 6 Mathematics 7 Religion 8 Science	Result: Result Result Resul Result Result Result
Year		SUBJECT SELECTION		
Subject Selection	Complete all questions about yourself and your plans for the future.	Welcome Appointments Year 10 Semester 1 About Me After Year 10 Career Pathways Senior Pathways Key Dates		
DINSTRUCTIONS	Key points listed regarding timetabling of subject selections 2024	READ THE FOLLOWING KEY F	bject Selection: Year 11, 2024 POINTS PRIOR TO MAKING YOUR SUBJECT SELECTIONS: a subject or VET course, it may NOT be timetabled in 2024.	

- 2. The Year 11 curriculum in 2024 will be arranged on six lines It is possible that two subjects which a student wishes to select may occur on the same line. A choice will then have to be made between the two subjects.
- Students will need to complete a unit before changing a subject. There is a two-week trial period at the beginning of each unit for a student to change a subject.

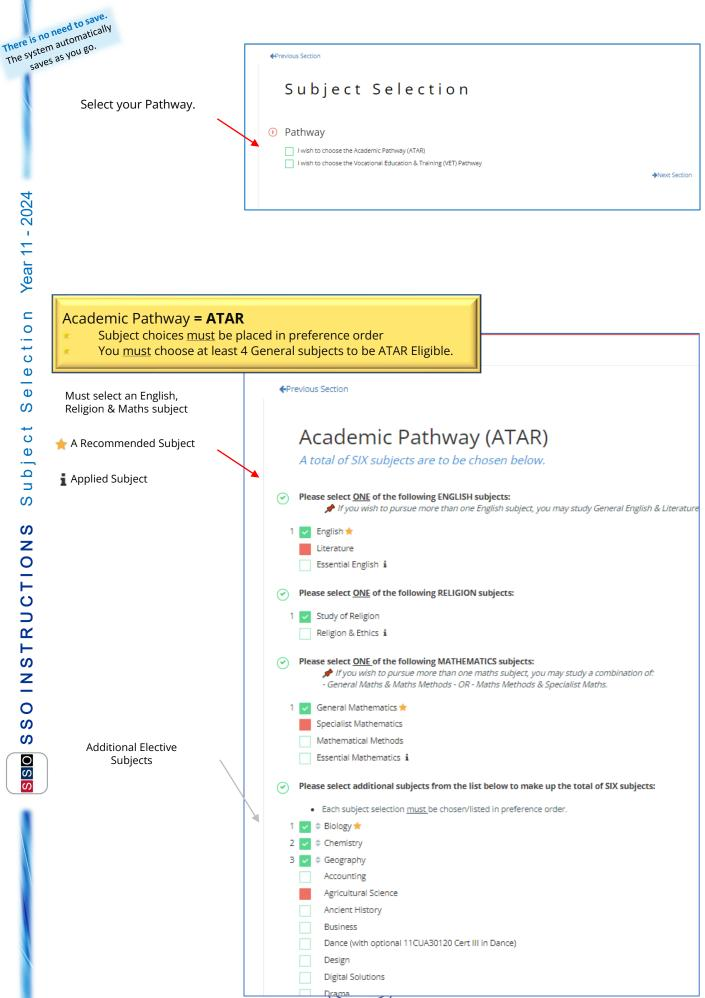
Confirm here when read

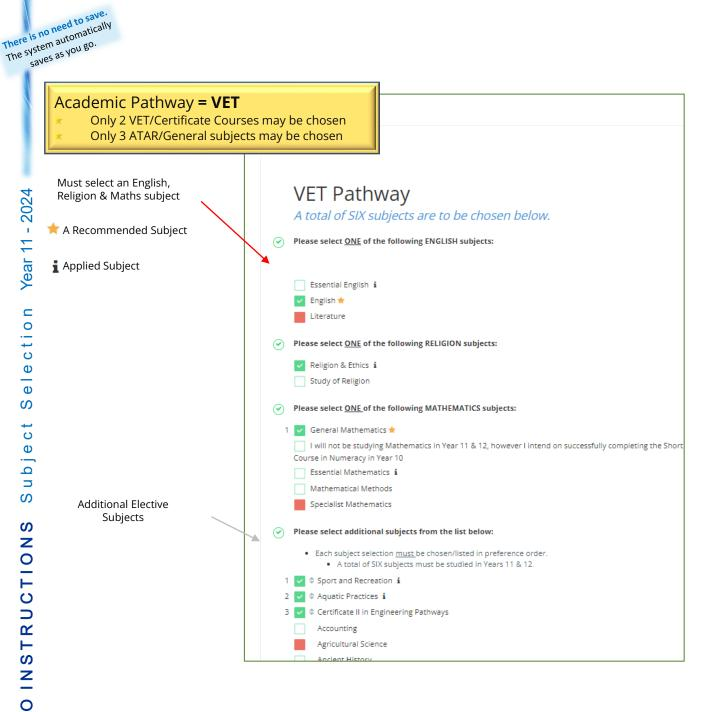
Move on to the following section when the above key points have been read:

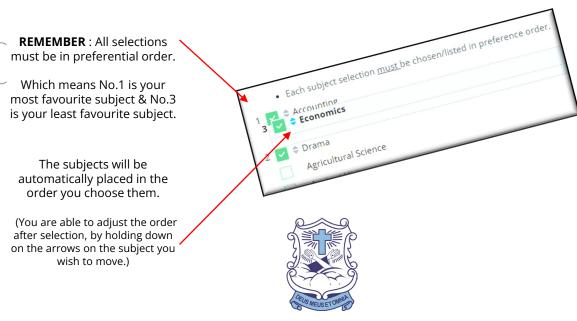
I have read & understand the above timetabling key points.

→Next Section







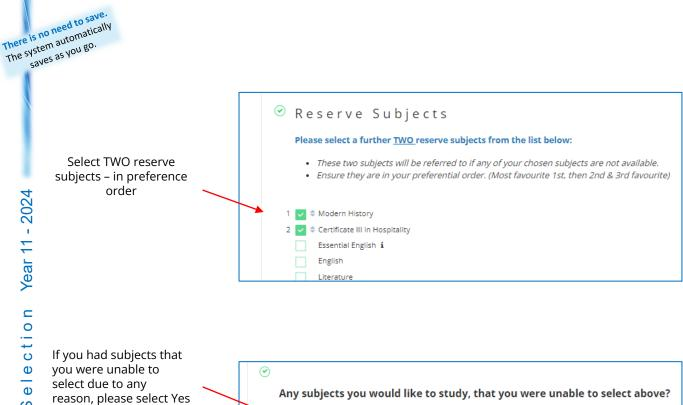


S

S

0

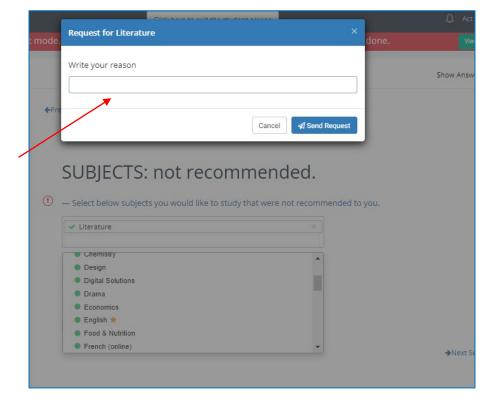
S S



Yes there are

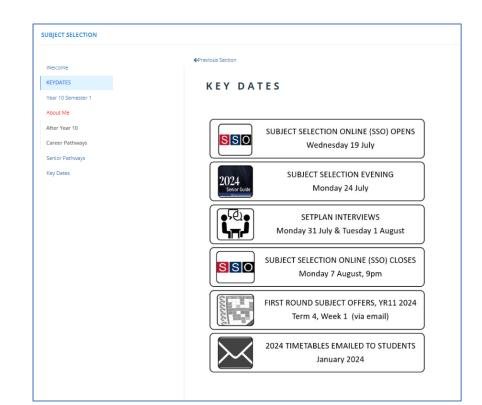
No. I am happy with my choices

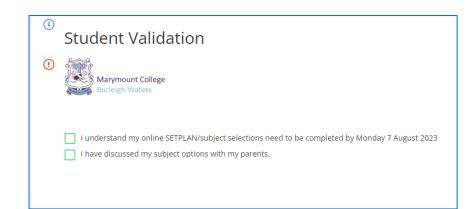
For a blocked subject we suggest sending this request & also speaking to the head of that subject to discuss.





S







There is no The system save	need to save. n automatically s as you go.		
		←Pr	revious Section
		i	PARENT SIGN OFF
24			IF PARENT/CAREGIVER IS UNABLE TO ATTEND THE SETPLAN INTERVIEW?
- 2024			Do you give permission for your son/daughter to attend in your place? After they have discussed their choices with you?
			Ves I do give permission
7			No, I would like to speak to a teacher myself.
Year 11			Any requests?
	PARENTS: Enter Parent Pin and click		
с о	"Validate" to confirm you agree.	()	Parent Validation
cti	"Parent Pin" is in email sent to parents from rachel.campbell@marymount.qld.edu.au0		Enter the Parent PIN below, then click Validate:
Ð	raeneeumpben@marymount.qu.euu.au0		Validate
Ð			If you require assistance with this, please contact the school.
S			The PIN will need to be re-entered, if any changes are made after successful validation.
<u>ب</u>			
C D			
d u			
S		L	

At this point, there is nothing further for you to do. Your selections have been saved.

